

OEM version

GPSdome-SunStone DATASHEET

GPSdome-SunStone is a robust, small-sized, add-on module designed to ensure continuity of navigation and autonomous or safety of life operations during GNSS interference conditions. With advanced and upgradeable protection, detection and monitoring capabilities, this system effectively safeguards against current and future threats to GNSS. No other solution that offers such protection is as small, light, affordable, or as easily installed as GPSdome-SunStone.

The industry's most disruptive, future-proof, GNSS Anti Jamming Solution

Unique advantages

- Combat proven (thousands of hours in highly challenged environments)
- Fully retrofit with any receiver and any active antennas
- Future proof: Fully SW-defined and upgradeable
- Best-in-class C-SWaP

Key Features

- Software-defined, upgradeable anti jamming algorithms
- Compatible with modern and legacy GNSS receivers, including m-code and SAASM
- 1 or 2 Protected GNSS band (L1&E1/L2/L5/G1 - chosen by customer when ordered)
- Passes through (unprotected) two additional GNSS bands (chosen by customer when ordered)
- Average power consumption < 2.7W
- Cost, Size, Weight and Power optimized for UAS
- Ideal for time-sensitive applications with a minimal and constant group delay
- Intelligence gathering capabilities enhancing situational awareness via UART - including real-time jamming power and mapping reporting:
 - Frequency band of the jammer detected
 - Max power of the jammer detected

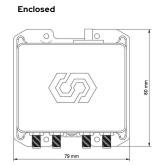


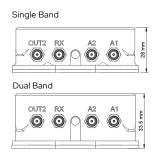
Small · Simple · Flexible · Retrofit

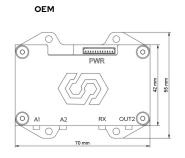
Product Specifications

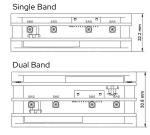
Product Dimensions				Performance			Safety & Compliance		
Version	Type	Weight	Size mm	Protected	L1 and E1/L2/L5/G1		FCC Compliant		
ОЕМ	Single Band	80g	76x55x22.2	Frequency	optional	L1 and E1/L2/L5/G1	CE Compliant		
	Dual Band	100g	76x55x30.8	Passthrough	optional	choose 2 out of - L1 and E1/L2/L5/G1	RoHS Compliant		
	Single Band	180g	80x78.5x28	Latency	100ns ±15ns fixed		LED Indicator		
Enclosed	Dual Band	200g	80x78.5x33.5	Compression Point		-23dBm	Red	System Error	
Wire Connection Description			Path Gain	+/-3dB Flashing I			System Initialization		
Power Supply 6-32VDC		Positive (+)	RF Interfaces			Green	System Operating no jamming detected		
		GND (-)	Connector Description			Flashing Green/Orange	System Operating jamming detected		
Dry Contacts Jamming indication Max 32V 50mA		Positive	Antennas Input	A1,A2	50Ω SMA 2.7-14VDC Max 40mA per connector 15dB -40dB gain	Environmental			
		A	Negative	Receiver	RX/RX1	50Ω SMA	Operating Temperature	-40°C to	-40°C to 71°C
UART for Status and Maintenance		UART RX	Output	RX2/ OUT2	50Ω SMA Not protected - For sec. receiver/heading calculations	Waterproof Rating	Enclosed	IP65	
		ariu	UART TX	RF Connectors Type				OEM	NO
			VCC 5v+	Enclosed		SMA Female	Mounting		
		GND	OEM		MMCX Female	4 x M3 screw (not supplied)			

Product Dimensions









Ordering Information

GPSdome-SunStone XXXXXXXXXX

Protected frequency: 0 - null 1 - GPS L1/GALILEO E1 2 - GPS L2 3 - GPS L5 4 - GLONASS G1





3-GPSL5

4 - GLONASS G1





infiniDome, Ltd

7 Ha'eshel St. Industrial Park (South), P.O. Box 3358, Caesarea 3079504, Israel info@infinidome.com • www.infinidome.com